News Release

Embargoed for release: October 29, 2007 Noon Eastern Time 11:00 am Central Time

Media Contact: Laura LaBarbera laura.labarbera@chi.frb.org 312-322-2387

Federal Reserve Bank of Chicago 230 South LaSalle Street Chicago, IL 60604

2007 and 2008 Release Dates:
November 27, 2007
December 27, 2007
January 28, 2008
March 17, 2008
April 3, 2008
April 28, 2008
May 27, 2008
June 26, 2008
July 28, 2008
August 27, 2008
September 29, 2008
October 27, 2008
November 26, 2008
December 29, 2008

The next CFMMI will be released: November 27, 2007 Noon Eastern Time 11:00 am Central Time

FEDERAL RESERVE BANK OF CHICAGO

Chicago Fed Midwest Manufacturing Index

Midwest Manufacturing Output Edges Down in September

The Chicago Fed Midwest Manufacturing Index (CFMMI) slipped 0.1% in September, to a seasonally adjusted level of 105.2 (2002 = 100). Revised data show the index declined 0.6% in August, to 105.4. The Federal Reserve Board's industrial production index for manufacturing (IPMFG) was unchanged in September. Regional output in September was 0.5% higher than a year earlier, below the 1.6% increase in national output.

Two of the four regional industry sectors decreased in September:

- Regional auto sector production declined 1.2%;
- Regional steel sector output decreased 0.3%;
- Regional resource sector output inched up 0.1%; and
- Regional machinery sector output rose 0.7%.

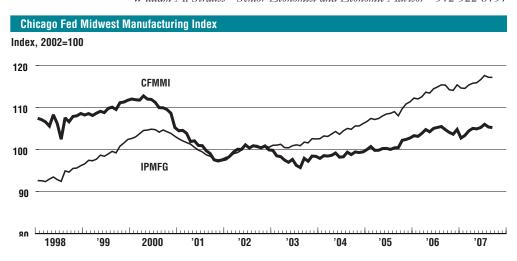
The Midwest's auto sector production declined 1.2% in September after rising 0.5% in August. The nation's auto output was also down 1.2% in September. The Midwest's automotive output was unchanged in September relative to its year-ago value, while the nation's auto output was up 2.5%.

The region's steel sector output was down 0.3% in September after decreasing 0.9% in August. The nation's steel output was up 0.6% in September. Regional steel output was up 0.3% from its September 2006 level, while the national steel output increased 1.7%.

The Midwest resource sector's output edged up 0.1% in September after declining 1.0% in August. One of the five subsectors of the resource sector—chemicals—increased, while food was unchanged and nonmetallic minerals, paper, and wood production decreased from August to September. The national resource sector's output increased 0.3% in September. Compared with a year ago, regional resource output was up 1.8% in September, higher than the 1.3% increase in the national resource output.

The Midwest's machinery sector output increased 0.7% in September after falling 1.1% in August. The nation's machinery output was up 0.3% in September. Regional machinery output in September was 0.1% above year-earlier levels, while national machinery output was up 4.9%.

— William A. Strauss • Senior Economist and Economic Advisor • 312-322-8151



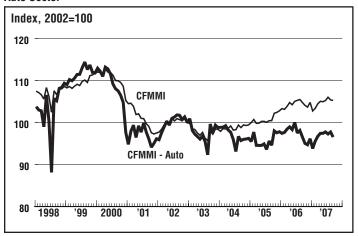
Manufacturing output indexes-September

percent change from

	1 month ago	3 months ago	1 year ago	
Chicago Fed Midwest Manufacturing Index (CFMMI)	-0.1	0.0	0.5	
US Industrial Production-Manufacturing (IPMFG)	0.0	0.5	1.6	

Tracking Midwest Manufacturing Activity by Sectors — September 2007

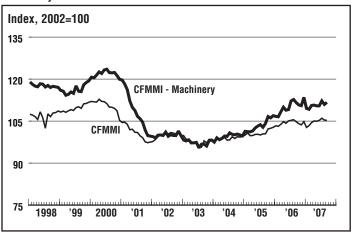
Auto Sector



Auto Sector CFMMI Components:

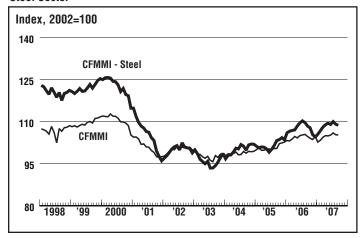
Plastics and Rubber Products; Transportation Equipment

Machinery Sector



Machinery Sector CFMMI Components:
Machinery; Computer and Electronic Products; Electrical Equipment, Appliance, and Components Manufacturing

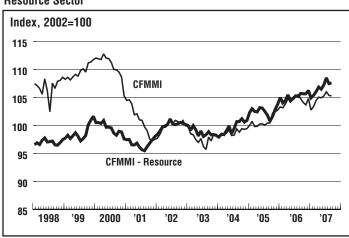
Steel Sector



Steel Sector CFMMI Components:

Primary Metal Industries; Fabricated Metal Products

Resource Sector



Resource Sector CFMMI Components:

Food; Wood Products; Paper; Chemicals; Nonmetallic Mineral Products

Manufacturing Activity: Summary Table Index, 2002=100 Percent change Monthly Sep 06-Sep 07 Jul 07 Aua 07 Sep 07 Jul 07 Aug 07 Sep-07 **CFMMI** 106.0 105.4 105.2 0.7 -0.6-0.10.5 CFMMI - Auto 97.3 97.7 96.5 -0.50.5 -1.20.0 -0.9 -0.3CFMMI - Steel 110.1 109.1 108.8 0.3 CFMMI - Machinery 112.2 110.9 111.7 1.6 -1.10.7 0.1 CFMMI - Resource 108.5 107.5 1076 12 -1.00.1 18 **IPMFG** 117.6 117.2 117.2 8.0 -0.40.0 1.6

Note: One of the fifteen industries in the CFMMI is not included in any of the four sectors above. This industry is Miscellaneous Manufacturing.

The Chicago Fed Midwest Manufacturing Index (CFMMI) is a monthly estimate of manufacturing output in the region by major industry. The Midwest is defined as the five states comprising the Seventh Federal Reserve District: Illinois, Indiana, Iowa, Michigan, and Wisconsin. The CFMMI is a composite index of 15 manufacturing industries (identified by 3-digit NAICS codes) that uses hours worked data to measure monthly changes in regional activity. The CFMMI provides a regional comparison with the manufacturing component of the Industrial Production Index (IPMFG) compiled by the Federal Reserve Board. Although the IPMFG is constructed differently than the CFMMI, it also uses hours worked data as measures of industry output for about 60 percent of its total production index.

CFMMI and IPMFG historical data are available on the Federal Reserve Bank of Chicago's Web site at http://www.chicagofed.org.