### **News Release**

Embargoed for release: July 29, 2013 8:30 am Eastern Time 7:30 am Central Time

Media Contact: Laura LaBarbera laura.labarbera@chi.frb.org 312-322-2387

Federal Reserve Bank of Chicago 230 South LaSalle Street Chicago, IL 60604

2013 Release Dates: August 27, 2013 September 30, 2013 October 28, 2013 November 27, 2013 December 30, 2013

The next CFMMI will be released: August 27, 2013 8:30 am Eastern Time 7:30 am Central Time

FEDERAL RESERVE BANK OF CHICAGO

# **Chicago Fed Midwest Manufacturing Index**

### Midwest Manufacturing Output Increased in June

The Chicago Fed Midwest Manufacturing Index (CFMMI) increased 0.4% in June, to a seasonally adjusted level of 96.0 (2007 = 100). Revised data show the index was down 0.5% in May. The Federal Reserve Board's industrial production index for manufacturing (IPMFG) moved up 0.3% in June. Regional output rose 3.5% in June from a year earlier, and national output increased 2.1%.

Production in all four regional sectors increased in June:

- Regional machinery sector production rose 0.4%;
- Regional resource sector output grew 0.4%;
- Regional steel sector output improved 0.3%; and
- Regional auto sector production moved up 0.1%.

The Midwest's machinery sector production rose 0.4% in June after moving down 0.5% in May. The nation's machinery production improved 0.5% in June. Regional machinery output was down 1.1% in June from its year-ago level, while national machinery output was up 2.3%.

The Midwest resource sector's output grew 0.4% in June after moving up 0.1% in May. The national resource sector's output moved up 0.2% in June. Production in the regional resource sector's food and nonmetallic mineral subsectors increased from May to June, while production in its wood, paper, and chemical subsectors decreased. Compared with a year ago, regional resource output was up 3.3% in June, and national resource output was up 2.0%.

The region's steel sector output improved 0.3% in June, following a decrease of 0.8% in the previous month. The nation's steel output moved up 0.1% in June. Regional steel output was up 1.4% from its June 2012 level, and national steel output was up 1.7%.

The region's auto sector production moved up 0.1% in June after declining 1.4% in May. The nation's auto production increased 0.3% in June. Midwest automotive output was up 7.3% in June relative to its year-ago level, and national automotive output was up 3.9%.

— William A. Strauss • Senior Economist and Economic Advisor • 312-322-8151

### Index, 2007=100 115 105 **IPMFG '**02 '03 **'04** '05 '06 '07 '08 '09 '10 '11 '12 13

### **Manufacturing Output Indexes**

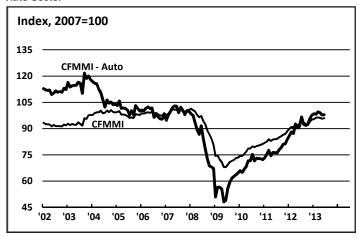
Chicago Fed Midwest Manufacturing Index

### percent change from

	1 month ago	3 months ago	1 year ago	
Chicago Fed Midwest Manufacturing Index (CFMMI)	0.4	-0.4	3.5	
US Industrial Production-Manufacturing (IPMFG)	0.3	0.2	2.1	

## Tracking Midwest Manufacturing Activity by Sectors — June

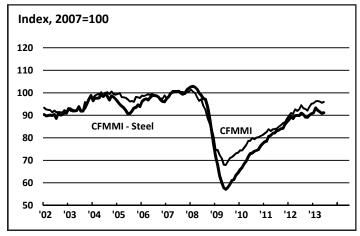
#### **Auto Sector**



Auto Sector CFMMI Components:

Plastics and Rubber Products; Transportation Equipment

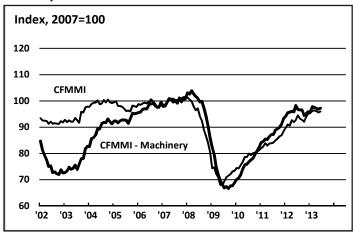
#### **Steel Sector**



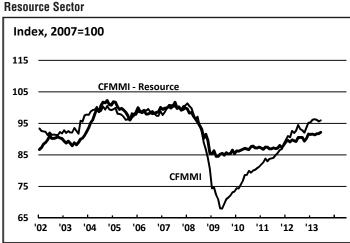
Steel Sector CFMMI Components:

Primary Metal Industries; Fabricated Metal Products

### **Machinery Sector**



Machinery Sector CFMMI Components: Machinery; Computer and Electronic Products; Electrical Equipment, Appliance, and Components Manufacturing



Resource Sector CFMMI Components:

Food; Wood Products; Paper; Chemicals; Nonmetallic Mineral Products

	Inde	Index, 2007=100			Percentage Change			
				Monthly			Annual	
	Apr 13	May 13	Jun 13	Apr 13	May 13	Jun 13	Jun 12 - Jun 13	
CFMMI	96.1	95.6	96.0	-0.3	-0.5	0.4	3.5	
CFMMI - Auto	99.2	97.8	97.9	-0.4	-1.4	0.1	7.3	
CFMMI - Steel	91.6	90.9	91.2	-0.7	-0.8	0.3	1.4	
CFMMI - Machinery	97.3	96.8	97.2	-0.3	-0.5	0.4	-1.1	
CFMMI - Resource	91.7	91.8	92.2	0.4	0.1	0.4	3.3	
IPMFG	96.7	96.9	97.2	-0.3	0.3	0.3	2.1	

The Chicago Fed Midwest Manufacturing Index (CFMMI) is a monthly estimate of manufacturing output in the region by major industry. The Midwest is defined as the five states in the Seventh Federal Reserve District—Illinois, Indiana, Iowa, Michigan, and Wisconsin. The CFMMI is a composite index of 15 manufacturing industries (identified by three-digit North American Industry Classification System codes) that uses hours worked data to measure monthly changes in regional activity. The CFMMI provides a regional comparison with the manufacturing component of the Industrial Production Index (IPMFG) compiled by the Federal Reserve Board. Although the IPMFG is constructed differently than the CFMMI, it also uses hours worked data as measures of industry output for about 60% of its total.

CFMMI and IPMFG historical data are available on the Federal Reserve Bank of Chicago's website at www.chicagofed.org/cfmmi.